

GOVERNMENT OF KARNATAKA

DEPARTMENT OF HEALTH & FAMILY WELFARE

COVID-19

MEDIA BULLETIN

DATE: 19-07-2023

The first case of Corona Virus infection, which has caused a pandemic resulting in catastrophic health implications and human miseries throughout the globe, was detected in state on 08.03.2020. It was a case of international traveler returning to Bengaluru Urban.

A robust surveillance system with elaborate contingency plan is in place for limiting the spread of the disease.

In the fight against COVID-19 pandemic an effective intervention in the form of COVID vaccination has been implemented in Karnataka since January 16th 2021 as per Government of India operational guidelines.

The state is addressing the ongoing challenge of COVID 19 through the 5 pillars of Management i.e., "Test- Track- Treat- Vaccinate and Adherence to COVID Appropriate Behaviour".

1	Today's Discharges	0
2	Total Discharges	4048304
3	Today's Tests Conducted	3279
4	Total Tests Conducted	71108368
5	Today's Positives	1
6	Total Active Cases	16
7	Deaths Reported Today	0
8	Total Covid Deaths	40315
9	Total Positive Cases	4088677
10	Positivity Rate for the day	0.03%
11	Weekly Total Positivity Rate [#]	0.13%
12	Case Fatality Rate (CFR) for the day	0.00
13	Weekly Case Fatality Rate [#]	0.00

From 13-07-2023 to 19-07-2023

		CUMULATIVE						
SI. No	Intl Airport	No of Intl flights	No of passengers	Passenger tested	Result Recived	Positive Reports	Positive (July -2023)	Positive since 2020
1	Bengaluru	27	5458	115	140	2	5	3686
2	Mangaluru	5	634	17	0	0	0	678

	Particulars	Cumulative
Α	Total Passengers screened at Air ports	3296029
В	Total Passengers tested at Airports	94956



Source: CoWII	N Portal district wise	report
	Day 914 (till 3:30 PM)	Cumulative (16.01.2021 to 19.07.2023)
Achievement of HCW 1st dose	o	766654
Achievement of HCW 2nd dose	0	767123
Achievement of HCW Precaution Dose	0	545276
Achievement of FLW 1st dose	0	946409
Achievement of FLW 2nd dose	0	949625
Achievement of FLW Precaution Dose	0	610756
Achievement of 12-14 years 1st dose	0	2325361
Achievement of 12-14 years 2nd dose	0	2150960
Achievement of 15-17 years 1st dose	0	2816443
Achievement of 15-17 years 2nd dose	0	2719865
Achievement of 18-44 years 1st dose	0	29396946
Achievement of 18-44 years 2nd dose	1	29576481
Achievement of 44-59yrs 1st dose	0	11601268
Achievement of 44-59yrs 2nd dose	0	11776650
Achievement of above 60 years 1st dose	0	7321574
Achievement of above 60 years 2nd dose	0	7450867
Achievement of 18+ years Precaution Dose	19	6717330
Achievement of 60+ years Precaution Dose	0	3711370
Achievement of > 45 years 1st dose	0	18922842
Achievement of > 45 years 2nd dose	0	19227517
Total 1st dose administered	0	55174655
Total 2nd dose administered	1	55391571
Total Precaution Doses administered	19	11584732
Total Achievement	20	122150958
Severe AEFIs	0	2
Serious AEFIs	0	23

LABOR[ATORY DATA

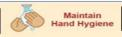
Test done details -18-07-2023								
Date	Rapid Antigen Detection Test	RT PCR & Other methods	Total Test					
Today	1578	1701	3279					
Cumulative Total (For 2023 till today)	577810	800010	1377820					
Cumulative Total (For 2022)	3165442	9977684	13143126					
Cumulative Total (For year 2021)	6954678	35436679	42391357					
Cumulative Total (for year 2020)	3726803	10469262	14196065					
Cumulative Total (Tilldate)	14424733	56683635	71108368					

	1	Gend	me Sequen	cing CO	VID -19 Va	riants ide	ntified till	date.				
SI.	VoC/VoI		2021- Dec- 021	Jan-202	2- Dec-2022	Jan-Apr-2023		May &	june-2023	Grand Total		
No.	Vac/ Vai	VOC reported	% contribution									
1	Alpha	156	3.50%	-	-	-		-		156	0.76%	
2	Beta	8	0.20%	-	-	-		-		8	0.03%	
3	Delta & its Sublineages	4027	90.70%	599	4.02%					4626	22.78%	
4	Others (ETA/kappa/ pango)	184	4.10%	961	6.45%	147	20.60%	23	8.42%	1315	6.47%	
5	Omicron of Which	66	1.50%	13319	89.50%	564	79.32%	250	91.57%	14199	69.93%	
5a	BA 1.1.529	62	93.90.%	1809	13.58%	2	0.35%			1873	13.19%	
5b	BA1	4	6.10%	132	0.99%	0	0.00%			136	0.95%	
5c	BA2	•		9904	74.53%	16	2.83%			9928	69.92%	
5d	BA3	•	•	19	0.14%	2	0.35%	8	3.20%	21	0.14%	
5e	BA4	•	•	102	0.76%	0	0.00%			102	0.71%	
5F	BA5	•	•	1132	8.49%		0.00%			1132	7.97%	
	(i) XBB			221	1.65%	544	96.45%	242	96.80%	1007	7.09%	
	Total	4441		14879		711		273		20304		

^{*}Data received from SSU.









Programmatic Updates

Mental Health Counselling Data (held on 18.07.2023)

No of patients counselled	Cumulative No of patients counselled
0	2808460

1	Karnataka has operationalised State Control Room & District Control Room for real time monitoring, address COWIN portal issues, AEFI queries and media scanning.
02	"Corona Watch" Mobile AP-P- can be downloaded from https://covid19.karnataka.gov.inln this app you can see
	the spots visited by Positive Patients up to 14 days Prior to testing Positive. Also, it shows the nearest First
	Respondent Hospitals and Helpline numbers.
03	During the COVID-19 lockdown period, for assisting public on fever, cold, cough & respiratory
	Problems a unique helpline Number 14410 called "Apthamitra" has been started by Government of
	Karnataka. 210 lines have been reserved for receiving calls of COVID-19.
04	To know the Result of the Covid test using SRF ID, please followthe link-
	https://www.covidwar.karnataka.gov.in/service1

Appeal to Public: Any individual who has been in personal contact with COVID-19 infected person must remain in Home Isolation irrespective of having any symptoms or not. Also, should self-notify if symptomatic to nearest Government Hospital or free call "Aptamitra" Helpline 14410. Follow COVID appropriate behavior such as maintain personal hygiene, wear mask covering both nose and mouth, use tissue paper/handkerchief while coughing or sneezing, frequently wash hands with soap and water or use hand sanitizer, maintain social distance and avoid attending mass social gatherings etc.,

All the Guidelines and Advisories are available at State Health and Family Welfare Department Website:

https://karunadu.karnataka.gov.in/hfw/kannada/Pages/covid-19.aspx

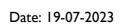
Govt. of Karnataka Official COVID-19 Information Website:

http://covid19.karnataka.gov.in

Date: 19-07-2023

COVID-19 Vaccination Program Information:

	District wise COVID-19 vaccination coverage Cumulative till 19.07.2023, 3:30 PM (Source: District wise coverage in CoWIN Portal)																				
					Cı	ımulat	ive till	10000	1000000	8 1/6	7 7 7 7 7 7 7	8000	7 TOTAL	overage i	n CoWI	1888 T	100				
	District	Achievem	ent Health C	are Worker	Achievem	ent Front Li	ine Worker		ent of 12-14 ears		ent of 15-17 ears		ent of 18-44 ears	Achievement	of 45+ years	Achievement of 18+ years	Achievement of 60+ years		Total Ac	hievement	
il.No.		1st Dose	2nd Dose	Precaution Dose	1st Dose	2nd Dose	Precaution Dose	1st Dose	2nd Dose	1st Dose	2nd Dose	1st Dose	2nd Dose	1st Dose	2nd Dose	Precaution Dose	Precaution Dose	1st Dose	2nd Dose	Precaution Dose	Total Doses Administered
1	BBMP	210432	207280	99849	382052	373683	146812	297697	254929	361911	356160	5759325	5674201	2678582	2645515	850079	402759	9689999	9511768	1499499	20701266
2:	Belagavi	44528	44845	38293	69155	69213	56500	188091	177662	232788	227724	2093258	2142166	1438683	1477869	408779	292400	4066503	4139479	795972	9001954
3	Mysore	40382	40875	27151	36042	36593	21804	109409	108266	135339	134858	1389162	1409772	1035511	1056072	509291	216951	2745845	2786436	775197	6307478
4	Bellary	22180	22599	20199	21523	21524	14633	126598	119998	157176	151503	1304895	1325521	749176	770579	404866	142773	2381548	2411724	582471	5375743
5	Tumkur	22971	23071	19934	20666	21978	14541	90168	81739	100682	97151	1077507	1079289	914909	928243	185985	113582	2226903	2231471	334042	4792416
6	Kalaburgi	23725	24007	14425	25978	26079	17282	120383	105082	151095	129137	1159555	1183568	658624	685824	154612	77833	2139360	2153697	264152	4557209
7	Vijayapura	16706	16991	12781	27566	27575	23902	100525	98473	118089	106921	1036558	1015798	640368	645098	253924	124411	1939812	1910856	415018	4265686
8	Dakshina Kannada	50266	48864	30225	14149	14562	12270	71765	67971	96011	95114	946338	955110	707647	712649	115735	89952	1886176	1894270	248182	4028628
9	Dharwad	22160	22259	19827	18317	18856	20101	74375	64792	84028	79647	902948	908848	567542	583076	186571	94079	1669370	1677478	320578	3667426
10	Hassan	17500	17788	14432	18297	18898	13927	51464	49004	60606	58282	734311	741692	610340	623356	239712	186420	1492518	1509020	454491	3456029
11	Bagalkot	18111	18325	14015	26216	26195	14267	81931	71988	93039	88739	841115	838745	538130	544686	148263	91863	1598542	1588678	268408	3455628
17	Mandya	15343	15590	14152	14442	15038	13655	54427	51484	60344	59909	691623	715261	633306	653055	254422	187867	1469485	1510337	470096	3449918
13	Raichur	14963	15297	13451	11493	11952	12244	86775	82066	82595	81068	874105	882356	465394	475558	206990	78328	1535325	1548297	311013	3394635
14	Bangalore Urban	35048	34254	21040	28908	30728	29193	56462	50752	62395	61673	950410	931901	388681	378102	231105	66281	1521904	1487410	347619	3356933
15	Chitradurga	13633	14283	14926	30005	29676	33502	60740	54835	75408	73273	701029	706883	541264	549511	166038	134435	1422079	1428461	348901	3199441
16	Shimoga	23172	22800	14411	18198	18050	9741	58274	49861	72266	70071	736039	731621	555691	562897	166950	81252	1463640	1455300	272354	3191294
17	Bidar	13603	13864	11780	22583	22960	16999	73134	67095	87232	85291	739640	764312	487462	510320	117480	79173	1423654	1463842	225432	3112928
18	Davanagere	15959	15944	11748	15943	16331	8424	54102	53396	79832	79130	697429	705374	519648	532566	198552	103088	1382913	1402741	321812	3107466
19	Kolar	14830	15157	13878	17451	18127	19243	55059	51971	76044	72652	721707	750053	452199	470947	204214	130735	1337290	1378907	368070	3084267
20	Haveri	9738	9896	8819	9053	9505	8477	59515	59135	76739	73329	727793	730010	460341	471159	128549	77299	1343179	1353034	223144	2919357
21	Koppal	10231	10364	11131	12269	12634	12547	67181	66480	84049	82476	626507	621332	355389	366640	213341	90153	1155626	1159926	327172	2642724
22	Uttar Kannada	15452	15548	13495	11067	11394	9333	44645	44058	57304	56262	575223	578275	472861	482341	131428	95681	1176552	1187878	249937	2614367
23	Udupi	24295	24330	19030	7315	7576	6916	35901	35876	49362	48965	510660	506901	463478	463261	146958	149997	1091011	1086909	322901	2500821
24	Chikkaballapur	9716	9921	9147	10770	11066	8874	44788	43144	59063	58221	546842	546750	417652	425497	200090	95205	1088831	1094599	313316	2496746
25	Yadgir	6255	6430	6433	17768	17816	12801	63198	52338	63322	58143	529629	547835	290156	306072	184143	59924	970328	988634	263301	2222263
26	Bangalore Rural	11354	11622	10572	17601	18591	16418	39918	37792	41388	40120	513249	553637	297419	298342	165774	54409	920929	960104	247173	2128206
27	Ramanagara	9262	9593	9106	12908	13422	13476	34080	31281	40087	38895	450501	463213	357906	365748	140828	121132	904744	922152	284542	2111438
28	Chikamagalur	10132	10319	8757	7874	8249	4976	33889	33572	42414	42261	423084	435203	379090	383993	131156	76232	896483	913597	221121	2031201
29	Gadag	10371	10528	9201	8980	9233	7034	41930	38755	59185	57720	487444	480971	313462	317798	89456	62202	921372	915005	167893	2004270
30	Chamarajanagar	7992	8112	7262	7017	7222	6481	30428	28833	32327	31756	427974	419891	351596	357697	114841	93023	857334	853511	221607	1932452
31	Kodagu	6344	6367	5806	4803	4899	4383	18509	18332	24323	23414	221086	229992	180335	183046	67198	41931	455400	466050	119318	1040768
	Total	766654	767123	545276	946409	949625	610756	2325361	2150960	2816443	2719865	29396946	29576481	18922842	19227517	6717330	3711370	55174655	55391571	11584732	122150958



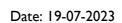




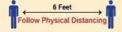




	Districtwise Abstract of COVID-19										
SI. No	District Name	Today's Positives	Total Positives	Today's Discharges	Total Discharges	Total Active Cases	Today's Reported Covid Deaths	Total Covid Deaths	Death due to Non- Covid reasons		
1	Bagalakote	0	41322	0	40953	0	0	369	0		
2	Ballari	0	117806	0	116011	0	0	1793	2		
3	Belagavi	0	101947	0	100939	0	0	1006	2		
4	Bengaluru Rural	0	80827	0	79913	0	0	914	0		
5	Bengaluru urban	1	1886906	0	1869890	15	0	17000	1		
6	Bidar	0	30117	0	29693	0	0	420	4		
7	Chamarajanagara	0	44473	0	43934	0	0	528	11		
8	Chikkaballapura	0	56264	0	55801	0	0	462	1		
9	Chikkamagaluru	0	58293	0	57886	0	0	407	0		
10	Chitradurga	0	46719	0	46477	0	0	242	0		
11	Dakshina Kannada	0	137328	0	135462	0	0	1856	10		
12	Davanagere	0	58510	0	57881	0	0	629	0		
13	Dharwada	0	86537	0	85116	0	0	1414	7		
14	Gadag	0	30727	0	30388	0	0	339	0		
15	Hassana	0	146021	0	144710	0	0	1309	2		
16	Haveri	0	27305	0	26629	0	0	676	0		
17	Kalaburagi	0	78027	0	77130	1	0	896	0		
18	Kodagu	0	50946	0	50591	0	0	354	1		
19	Kolara	0	64392	0	63725	0	0	667	0		
20	Koppala	0	41621	0	41076	0	0	545	0		
21	Mandya	0	102536	0	101824	0	0	712	0		
22	Mysuru	0	234541	0	231965	0	0	2576	0		
23	Raichuru	0	46500	0	46130	0	0	370	0		
24	Ramanagara	0	31352	0	31003	0	0	349	0		
25	Shivamogga	0	86323	0	85172	0	0	1150	1		
26	Tumakuru	0	160993	0	159768	0	0	1225	0		
27	Udupi	0	96512	0	95962	0	0	550	0		
28	Uttara Kannada	0	72332	0	71512	0	0	820	0		
26	Vijayanagar	0	151	0	151	0	0	0	0		
30	Vijayapura	0	41285	0	40762	0	0	523	0		
31	Yadagiri	0	30028	0	29817	0	0	211	0		
32	Others*	0	36	0	33	0	0	3	0		
	Total	1	4088677	0	4048304	16	0	40315	42		











Annexure – I

Today's Discharges									
Sl.No	District Name	Total	Patient Number*						
1	Bagalakote	0	0						
2	Ballari	0	0						
3	Belagavi	0	0						
4	Bengaluru Rural	0	0						
5	Bengaluru Urban	0	0						
6	Bidar	0	0						
7	Chamarajanagara	0	0						
8	Chikkaballapura	0	0						
9	Chikkamagaluru	0	0						
10	Chitradurga	0	0						
11	DakshinaKannada	0	0						
12	Davanagere	0	0						
13	Dharwada	0	0						
14	Gadag	0	0						
15	Hassana	0	0						
16	Haveri	0	0						
17	Kalaburagi	0	0						
18	Kodagu	0	0						
19	Kolara	0	0						
20	Koppala	0	0						
21	Mandya	0	0						
22	Mysuru	0	0						
23	Raichuru	0	0						
24	Ramanagara	0	0						
25	Shivamogga	0	0						
26	Tumakuru	0	0						
27	Udupi	0	0						
28	Uttara Kannada	0	0						
29	Vijayanagar	0	0						
30	Vijayapura	0	0						
31	Yadagiri	0	0						
	Total	0							

^{*} Patient numbers are State P Code

Annexure - 2

No COVID-19 Death reported today.



